# **KIPP Academy New York**

## **Bronx, NY**

www.kippnyc.org

Data on this page is as of September 2006

Open since 1995



School Leader: Blanca Ruiz

**Grades Served:** 5-8

Total Student Enrollment 2006-07: 248

Number of Full-time Teachers: 17

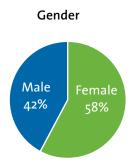
Met Adequate Yearly Progress in 2006: Yes

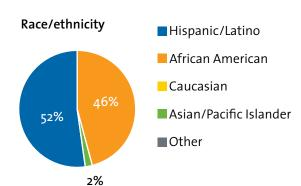
State Rating in 2006: Not Applicable

New York does not use a rating system.

### **Student Demographics**







### **Financial Information**

**Per-Pupil Funding:** \$10,196 *Local and state revenue (approx.)* 

## **Facility Status**

Facility / Lease Type: District lease

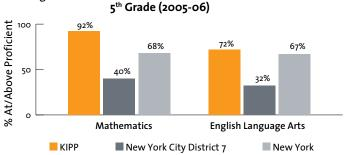
**Size (sq ft):** 22,800

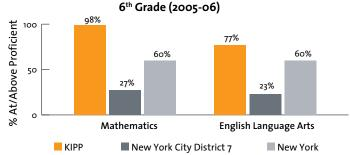





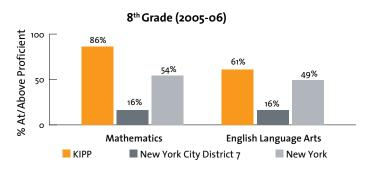
#### **New York State Assessment**

This test measures how well students have learned a set of academic skills established by the state. State criterion-referenced tests allow us to see how well KIPP schools performed in a given year, as compared with state standards and district and state averages. Subjects required by the state at each grade level may vary. Tests are administered at the end of each school year and therefore do not represent entering scores.



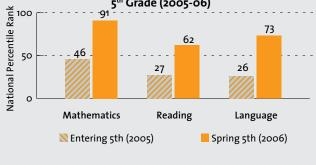


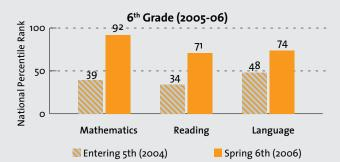


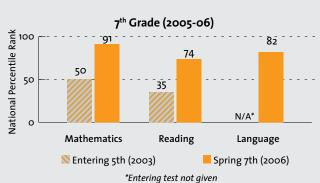


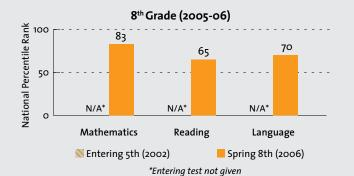
# **Nationally Norm-referenced Test**

### **Stanford Achievement Test**









# **KIPP AMP Academy**

# **Brooklyn, NY**

www.kippnyc.org

Data on this page is as of September 2006

Open since 2005



School Leader: Ky Adderley

Grades Served: 5-6

**Total Student Enrollment 2006-07:** 138

Number of Full-time Teachers: 9

Met Adequate Yearly Progress in 2006: Yes

State Rating in 2006: Not Applicable

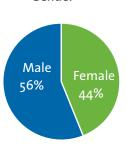
New York does not use a rating system.

### **Student Demographics**

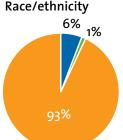




#### Gender



### Race/ethnicity



### ■ Hispanic/Latino

African American

Caucasian

Asian/Pacific Islander

**■**Other

### **Financial Information**

Per-Pupil Funding: \$10,196 Local and state revenue (approx.)

## **Facility Status**

Facility / Lease Type: District lease

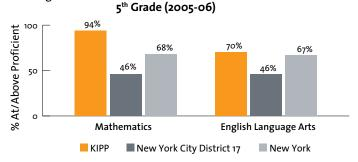
Size (sq ft): 25,000





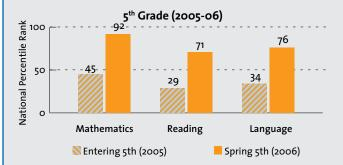
### **New York State Assessment**

This test measures how well students have learned a set of academic skills established by the state. State criterion-referenced tests allow us to see how well KIPP schools performed in a given year, as compared with state standards and district and state averages. Subjects required by the state at each grade level may vary. Tests are administered at the end of each school year and therefore do not represent entering scores.



### **Nationally Norm-referenced Test**

### **Stanford Achievement Test**



# **KIPP Infinity Charter School**

# **New York, NY**

www.kippnyc.org

Data on this page is as of September 2006

Open since 2005



School Leader: Joseph Negron

Grades Served: 5-6

Total Student Enrollment 2006-07: 155

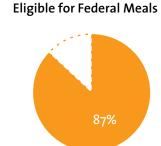
Number of Full-time Teachers: 9.5

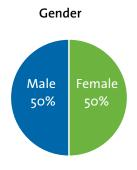
Met Adequate Yearly Progress in 2006: Yes

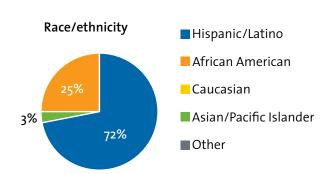
State Rating in 2006: Not Applicable

New York does not use a rating system.

### **Student Demographics**







### **Financial Information**

**Per-Pupil Funding:** \$10,196 *Local and state revenue (approx.)* 

## **Facility Status**

Facility / Lease Type: District lease

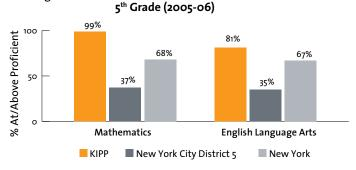
**Size (sq ft):** 18,000





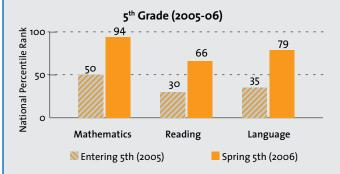
#### **New York State Assessment**

This test measures how well students have learned a set of academic skills established by the state. State criterion-referenced tests allow us to see how well KIPP schools performed in a given year, as compared with state standards and district and state averages. Subjects required by the state at each grade level may vary. Tests are administered at the end of each school year and therefore do not represent entering scores.



# **Nationally Norm-referenced Test**

### **Stanford Achievement Test**



# **KIPP STAR College Prep Charter School**

# **New York, NY**

www.kippnyc.org

Data on this page is as of September 2006

Open since 2003





Co-School Leaders: John Rajeski and Amber Williams

Grades Served: 5-8

Total Student Enrollment 2006-07: 313

Number of Full-time Teachers: 21

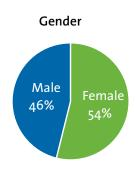
Met Adequate Yearly Progress in 2006: Yes

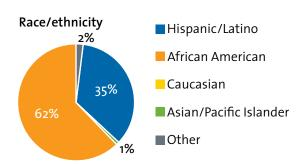
State Rating in 2006: Not Applicable

New York does not use a rating system.

## **Student Demographics**







### **Financial Information**

**Per-Pupil Funding:** \$10,196 *Local and state revenue (approx.)* 

## **Facility Status**

Facility / Lease Type: District lease

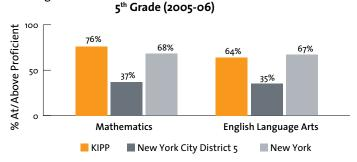
Size (sq ft): 24,000

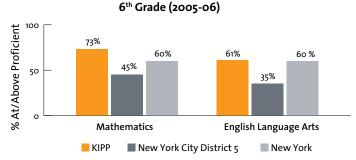


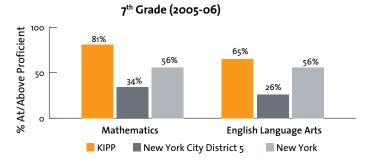


#### **New York State Assessment**

This test measures how well students have learned a set of academic skills established by the state. State criterion-referenced tests allow us to see how well KIPP schools performed in a given year, as compared with state standards and district and state averages. Subjects required by the state at each grade level may vary. Tests are administered at the end of each school year and therefore do not represent entering scores.







### **Nationally Norm-referenced Test**

### **Stanford Achievement Test**

